


QUICK START GUIDE TracVac



What's Included





Cone Skimmer

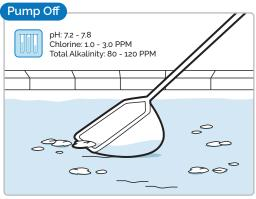
Adapter

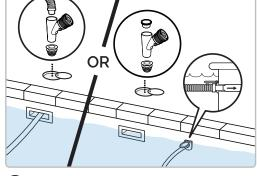


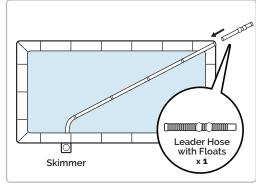


Hose Clip

Flow Gauge



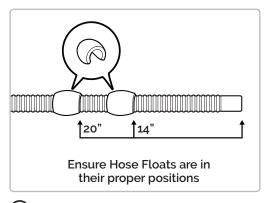


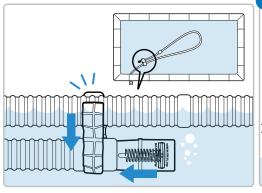


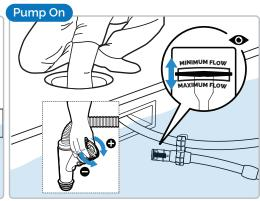
(1) Clear debris, check pool chemicals

(2) Main connection (Skimmer or Suction Port)

3 Determine hose length from Skimmer to the farthest point



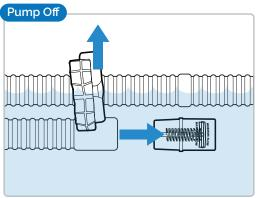


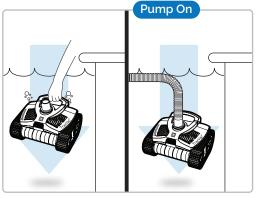


4) Attach Hose Float to leader hose

5 Loop hose back and clip near Skimmer or Suction Port with Hose Clip, attach Flow Gauge

Turn pump on, adjust flow with regulator or system pump and valves as needed







7 Turn pump off, remove Gauge & Hose Clip, keeping hose submerged

Submerge cleaner, connect hose, turn pump on